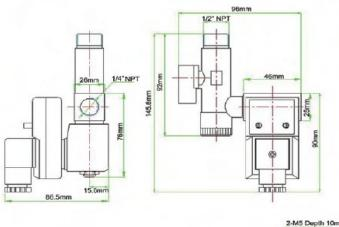


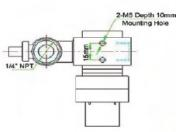
# **DRAIN MODEL: TSD-721**

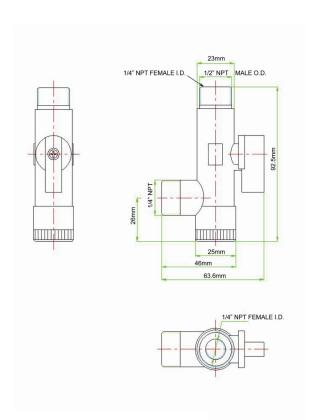


# DRAIN MANUAL CONTENTS

- Technical Data
- Installation Information
- Parts Information







CAG Purification 3770B Unit 2, Laird Road, Mississauga, Ontario Tel: 800-951-0777 Fax: 905-820-3490 www.cagpurification.com sales@cagpurification.com

EDITION: June 1, 2009



## **Product Description**

TSD-721 timed electric drain consists of a timer, solenoid valve, coil, din connector, gaskets, 10° power cord with three pronged plug. A ball valve strainer is also included and installed as standard.

#### **Timer Technical Data**

Interval Time Off Min

0.5 – 45 minutes adjustable

Discharge Time On Sec

0.5 – 10 seconds adjustable

Supply Voltage 115/1/60 Hz (other voltages available)

Operating Temperature -20°C to +50°C

Protection Class IP65, NEMA 4 installed

Timer Case Material FR Grade ABS Plastic Flame-proof Connection DIN43650A ISO4400/6952 Indicators Yellow valve open or closed

Approval QPS inspection to CSA special inspection guideline SPE1000-13

## Valve Technical Data

Valve Type 2/2 way direct acting

Connection Ports In / Out 1/4" npt female (other sizes available)

Maximum Working Pressure232 psigOperating Temperature2°C to 55°CMaximum Fluid Temperature90°CValve ConstructionbrassOrifice Size4.5 mmProtectionIP65

Supply Voltage 115/1/60 Hz (other voltages available)

 $\begin{array}{lll} \mbox{Voltage Tolerance} & +\mbox{ or } -10\% \\ \mbox{Coil} & \mbox{H grade} \\ \mbox{Mounting Configuration} & \mbox{any} \end{array}$ 

Approval QPS inspection to CSA special inspection guideline SPE1000-13

#### **TSD Product Function**

The TSD-721 timed electric drain is designed to drain condensate from air compressors, moisture separators, filters, air dryers and drop legs in a compressed air system. The timer will control condensate drainage at any interval between the adjustable time cycles from 0.5 to 45 minutes. The draining time can be set between 0.5 to 10 seconds.

#### **Installation Service and Maintenance Information**

# CAUTION. FOR INSTALLER SAFETY PLEASE ENSURE THE COMPRESSED AIR SYSTEM HAS BEEN COMPLETELY VENTED AND IS UNDER NO PRESSURE AND ALL ELECTRICAL POWER IS OFF BEFORE INSTALLING DRAIN.

When installing the TSD drain valve insure the valve direction shown on valve body is correct and the condensate will discharge in the same direction as the arrow shown on the valve body. Please ensure the ball valve strainer is installed on the inlet side of the drain in order to protect and maintain the drain. The drain valve may be installed in any configuration. An oil/water separator is recommended on the discharge side of the drain valve. This will allow for separation and clean condensate being discharged in order to meet the sewer use by-law. The drain is generally maintenance free but we recommend replacing parts every few years. The test button may be used to test drain as required. Parts are available from CAG Purification Inc.

# **Timer Setting**

Set Interval Time OFF: MIN adjustment knob on right side of timer face. Set Discharge Time ON: SEC adjustment knob on left side of timer face. Normal setting is 2 seconds ON: SEC knob and 10 to 20 minutes OFF: MIN knob. In order to prevent unnecessary power consumption, draining and wear and tear the user may adjust timer for best results as required.

### **Replacement Part Numbers**

Timer	T-722	Timer/Din Gasket	TG-722
Coil	SC-722	Timer/Coil Gasket	CG-722
Valve	V-721	Valve Nut	VN-722
Din Connector	DN-722	Din Connector Screw	DS-722
Power Cord/Plug	PC-722	Ball Valve Strainer	CS-S95